



## Traditional



TRADITIONAL - classic design door.

Replace door but not a style!

Double glazed panel with clear, matt, "frosted" or tinted glass.

Any RAL Classic or "Golden Oak", "Old Oak", "Dark Oak" or "Rosewood" colour.















## Slick

No ribs, no embossing - just a smooth panel. But looks great! Slick design offers exceptional range of colours. In combination with stainless steel windows or appliqués and metallic finish your garage door can look million worth.





The simplistic Rib design available in both horizontal and vertical versions, combined with various woodgrain or stucco colours, makes it a popular choice.











## Midrib

Midrib resembles solid timber planks and is available in various finishes and colours including popular smooth metallic.



12

# Georgian (Cassette)

Good old Georgian design.





# Modern

Modern design door can significantly improve your house kerb appeal and increase value. Just imagine and we will try to turn your dreams in to reality.

## Diamond

Diamond design door will make your home 'sweet home'.



## Chevron

The Chevron is uncomplicated traditional design available in various finishes and colours. The traditional Chevron design doors are made of Rib design panels. Other panel designs and combinations can be used as well.





Stainless steel windows will decorate any door. Play with sizes, shapes, layout.











Stainless steel appliqués can make your door really different and special. Choose from standard appliqué catalogue or create your own. Appliqués combined with stainless steel windows can create a stunning effect.







## Think outside the box! Design, layout, colour – sky is the limit.



Custom split, Intergrated letter-box



Bi-folding leafs



Slim-line



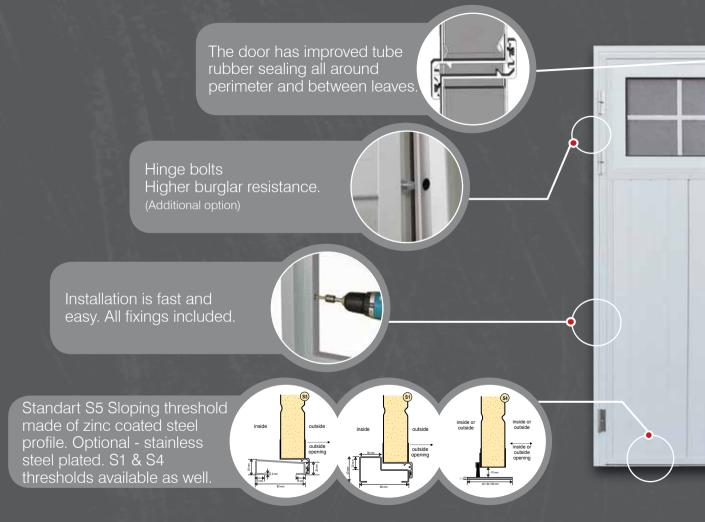
Custom shape frame, Retro design



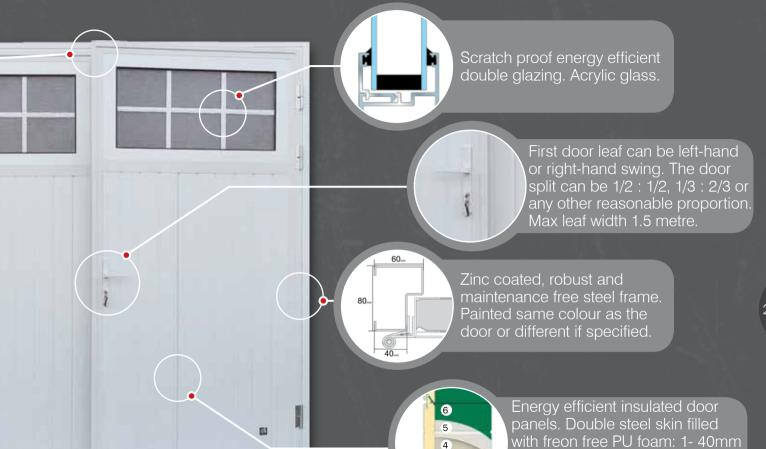
Customised 'Modern' design



Custom design clad with okoume



thick foam; 2- steel; 3- zinc; 4primer; 5- finish coating; 6- colour.



2

This option allows door to be fitted flush with the front wall hiding any small gaps or distressed brickwork. Same colour as frame. On left side frame with moulding on right - without moulding.







without moulding

#### HANDLE & ESCUTCHEON OPTIONS

White, black, aluminium are the standard choice. Custom colour on request.

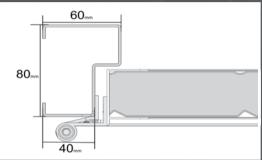






#### FRAME PROFILE CROSS-CUT VIEW

As standard - same colour as door. On request can be painted any colour.



## PULL HANDLES (OPTIONAL)

Round & Square Bar Handles Height 500 - 1800 mm

Knob Handle Diameter Ø50 mm





22

## Additional options

#### **ESPAGNOLETTE LOCK**

Optional espagnolette lock to keep second leaf in closed position. Designed to make opening the second door leaf effortless.









### DOOR STAYS

Door stays keep door leaf in open position.



Adjustable leaf opening angle 90 - 140 degrees.



#### STAINLESS STEEL COVER FOR S5 THRESOLD

Gives more beauty to side hinged door and protects thresold paint from wearing off.



## Windows

#### DOUBLE GLAZED ALUMINIUM PANEL

Painted any colour (can be different from door colour). Scratch-proof double glazing can be clear, matt, "frosted". "Cross" decor available – same as panel colour.





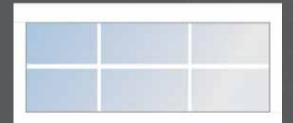


clear


"Cross" decor

24

GLAZED PANEL ADDITIONAL OPTIONS



FV-BS



# STAINLESS STEEL WINDOWS: SQUARES PORTHOLES MINI 154 x 154 mm MINI Ø 150 mm MIDI 234 x 234 mm MIDI Ø 230 mm

MAXI 314 x 314 mm













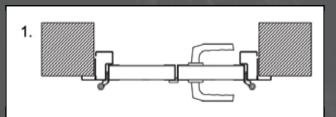


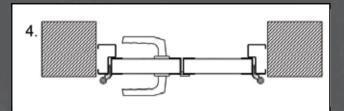


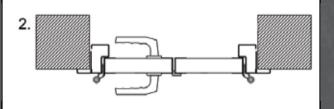


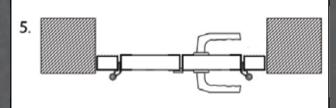


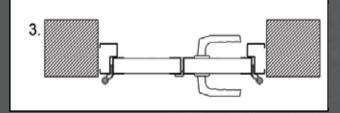
## Frame & Handing options

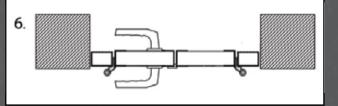












00

#### PET FLAP



Garage door can be with integrated pet flap.

#### MAIL BOX



Have garage door facing the street - integrated mail box can be an option.

#### **VENTILATED**



Doors with perforated steel sheets to ensure necessary air circulation.





www.ryternagaragedoors.co.uk

Web gallery

